

# Spatial and Temporal Variation in Diets of Sympatric Lizards (Genus *Ctenotus*) in the Great Victoria Desert, Western Australia

Author(s): Stephen E. Goodyear and Eric R. Pianka Source: Journal of Herpetology, 45(3):265-271.

Published By: The Society for the Study of Amphibians and Reptiles

DOI: http://dx.doi.org/10.1670/10-190.1

URL: http://www.bioone.org/doi/full/10.1670/10-190.1

BioOne (www.bioone.org) is a nonprofit, online aggregation of core research in the biological, ecological, and environmental sciences. BioOne provides a sustainable online platform for over 170 journals and books published by nonprofit societies, associations, museums, institutions, and presses.

Your use of this PDF, the BioOne Web site, and all posted and associated content indicates your acceptance of BioOne's Terms of Use, available at <a href="https://www.bioone.org/page/terms\_of\_use">www.bioone.org/page/terms\_of\_use</a>.

Usage of BioOne content is strictly limited to personal, educational, and non-commercial use. Commercial inquiries or rights and permissions requests should be directed to the individual publisher as copyright holder.

BioOne sees sustainable scholarly publishing as an inherently collaborative enterprise connecting authors, nonprofit publishers, academic institutions, research libraries, and research funders in the common goal of maximizing access to critical research.

# Spatial and Temporal Variation in Diets of Sympatric Lizards (Genus *Ctenotus*) in the Great Victoria Desert, Western Australia

STEPHEN E. GOODYEAR<sup>1</sup> AND ERIC R. PIANKA

Section of Integrative Biology, University of Texas at Austin, Austin, Texas 78712 USA

ABSTRACT.—Studies of species coexistence within communities and food webs depend on knowing how species use varying resources. Diet has been asserted as a partitioned resource and an important proxy for measuring ecological similarity between species. Diet, like any aspect of an organism's ecology, varies over space and time, which may diminish the generality of conclusions made about how species interact. Few studies have examined diet variation across two or more dimensions, but here we evaluate diet variation over space and time for four lizard species within the genus *Ctenotus* (Scincidae). Samples were collected at three field sites in the Great Victoria Desert of Western Australia over the course of 16 years. Diet varies widely over both space and time. However, changes in diet over time overwhelm variation over space at the scale of our study. Despite diet variation within species, distinct differences exist between species in fundamental and realized dietary niche space. Limited overlap between species in dietary niche space implies fundamental ecological differences between species that may not be overturned by environmental variation.

Variation in species' use of dietary resources, both geographically and through time, adds to the complexities of community structure and species interactions. Consider even the most detailed food web that shows links between consumers and resources with proportions of interactions between links. Diet variation implies that moving that same food web model to a different location or tracking it through time results in, at least, changing the proportions of interactions between links and possibly deleting or adding links between species. A greater understanding of degree of diet variation observed in natural populations will enhance knowledge of the lability of food webs. Changes in food web dynamics are crucial to any consideration of stability and complexity as emergent properties of communities.

Variation of any population attribute can be studied within and among populations at different locations or over time. Studies of amphibians and reptiles have contributed a large proportion of what is known about diet variation. In a review of published studies on resource partitioning in amphibians, squamates, and turtles, Toft (1985) found food to be a partitioned resource in 36% (N = 16) of lizard studies and important to some degree in 94% (N = 45) of all studies. Only snakes partition food resources more finely than lizards. Habitat is the most partitioned resource in 53% (N = 24) of lizard studies. Here, we examine variation in use of dietary resources and consider how changes in diet impact generalities inferred about species resource use from isolated samples. Diet in amphibians, squamates, and fishes is relatively easier to obtain and more reliable than dietary data from other vertebrates. Ectotherms consume prey whole, or mostly whole, and lower energy requirements mean consumed prey items remain stored in stomachs for a longer time as compared to endotherms. We restrict our review of past diet studies to turtles, squamates, and amphibians but cite notable studies on other vertebrate groups.

In a spatial context, diet variation has been studied in lizards (How et al., 1986; Klawinski et al., 1994; Vitt and Colli, 1994; Vitt et al., 1998; Mesquita and Colli, 2003), snakes (Beaupre, 1995; de Queiroz et al., 2001; Bowen, 2004; Fillipi et al., 2005; Luiselli et al., 2007; Tuttle and Gregory, 2009; Weatherhead et al., 2009), a salamander (Zerba and Collins, 1992), and frogs (Siqueira et al., 2006; Bonansea and Vaira, 2007; Mahan and Johnson, 2007; Leavitt and Fitzgerald, 2009). Studies of diet change through time have been conducted for lizards (Christian et al., 1984; James, 1991; Hibbitts et al., 2005; Pianka and Goodyear, in press), snakes (Kephart and Arnold, 1982; Garcia and Drummond, 1988), a frog (Valderrama-Vernaza et

al., 2009); and the Loggerhead Sea Turtle, *Caretta caretta* (Seney and Musick, 2007). In some studies, diet variation over space and time was recorded concurrently in lizards (Pianka, 1970; Parker and Pianka, 1975; Vitt et al., 1981; Rodríguez et al., 2008) and angulate tortoises (Joshua et al., 2010).

Most studies consider either spatial or temporal dimensions in a single analysis. Population variation observed over two or more dimensions will add extensively to total variation observed between samples. The herpetological literature is lacking in such multidimensional analyses of diet variation. However, studies on fish in Venezuela (Winemiller, 1990) and France (Ferraton et al., 2007) are the most integrative investigations of diet variation over multiple dimensions and may set the groundwork for future herpetological studies on this subject. Winemiller (1990) demonstrated dynamic connectivity in freshwater fish food webs in Venezuela by studying fish diets during three intra-annual seasons. Winemiller (1990) found that food webs varied in content and connectivity between dry and wet seasons as well as among study sites. Ferraton et al. (2007) found great dietary shifts over a year at seven sampling locations in the fish, Merluccius merluccius, in the Gulf of Lions of southern France. They conclude that factors contributing most to diet variation are depth, year, and location along the shore (in decreasing order of importance). Fish forage over a more threedimensional space compared to terrestrial amphibians, squamates, and mammals; thus, unsurprisingly, differences in water depth exhibit the strongest variation in diet between samples. Using stable isotopes, Ferraton et al. (2007) conclude that diet change over one year contributed more variation in their system than spatial variation between four collecting zones (farthest separated by about 200 km). Ability to rank importance of dimensions that contribute to diet variation is necessary for community stability studies as well as management efforts to conserve maximum biodiversity. Unfortunately, such all-inclusive studies are rare and most, as identified in the herpetological literature, focus on a single dimension at a time.

We present data on variation of diet in four congeneric Australian desert scincid lizards over space between three collecting locations and through time from five censuses over a 16-year span. We chose these species because of relatively large sample sizes at each location. Additionally, we chose to restrict our study to species within the genus *Ctenotus* to reduce phylogenetic dependencies of data when comparing species.

### Materials and Methods

Study Sites.—Lizards were collected at three separate sites within the Great Victoria Desert of Western Australia, all

<sup>&</sup>lt;sup>1</sup>Corresponding Author. E-mail: segoodyear@mail.utexas.edu

within 100 km of one another. Sites were chosen based on each having specific habitat differences to evaluate roles of vegetation cover and sand ridges on lizard species diversity. The R-area ("Redsands") is named for its red sand ridges. Vegetation is mostly spinifex grass (Triodia basedowi) with few Eremophila, Grevillea, and Thryptomene bushes and marble gum (Eucalyptus gongylocarpa) and mulga (Acacia aneura) trees interspersed. Approximately 4 km south of the R-area is the B-area, named for being the site of a large experimental burn. No sand ridges or trees occur at the B-area. The B-area was chosen to represent a homogenous landscape to compare to the heterogeneous topography and vegetation found at the R-area. It was first sampled in 1992 before it was burned and mature spinifex was present. The area was burned experimentally in 1995. The L-area (40 km east of Laverton) is about 100 km west of the B- and R-areas. The L-area is a flat sandplain with many of the same habitat features as Redsands except it lacks sandridges. Further descriptions of two sites, the L- and Rareas, can be found in Pianka (1986:chapter 1).

Trapping.—All Ctenotus skinks were captured using pit traps. Linear series of traps spaced approximately 10 m apart were laid with associated drift fences. The number of traps varied at the three sites: B-area (N=75), L-area (75 initially, later increased to 100), and R-area (77, later increased to 100). Traps were checked twice daily nearly every day for 70–100 days each over five austral spring seasons. Censuses were conducted between August and no later than February in 1992, 1995–96, 1998, 2003, and 2008. Traps were closed during any layover in collecting. All squamates caught in traps were sacrificed, preserved, cataloged by the Western Australia Museum and later shipped to the University of Texas at Austin for laboratory analyses.

Diet Analysis.—Most or all individuals of the four Ctenotus species from different areas and times were dissected, and stomach contents were analyzed. Items within stomachs were sorted among 23 categories; including common orders of arthropods, vegetation, vertebrates, unidentified objects, and inadvertently consumed pieces of wood and rocks. Items were counted and volumes estimated to the nearest cubic millimeter for each category. Volumes were estimated by placing a 1-mL thick layer of material over square-millimeter grid paper and approximating total volume. Each lizard's counted stomach contents were kept individually and stored in ethanol. Dietary niche breadths were estimated using Simpson's index of diversity ( $D = 1/\Sigma p_i^2$ ) where  $p_i$  is the proportion by volume of food items in stomachs based on 23 prey categories.

Principal components analyses (PCA) were performed to extract the most important components of dietary niche space. For each species, a table with seven rows (each sample of lizards) and 23 columns (each diet category with volumetric stomach contents computed as relative proportions) were input and computed to return PCA scores and Euclidean distances between samples for construction of dendrograms. Each PCA returned seven component scores, one for each row or item examined. Scores for the first two principal components representing the greatest proportion of variance are shown graphically.

## RESULTS

Stomach contents were sorted into 23 discrete categories. Items in some categories were not consumed or consumed very irregularly by certain species. Figure 1 displays percent abundances of the seven overall most common dietary resources used by each of these four species. Three key aspects of diet variation stand out in these graphs. First, variation is great across species. The most common resources consumed by one species may be hardly used by another. For example, Ctenotus calurus and Ctenotus pantherinus consume more

Isoptera (termites) compared to *Ctenotus piankai*, which eats Hemiptera (bugs), and *Ctenotus quattuordecimlineatus* consume more Hemiptera, Orthoptera, and Araneae (spiders). Second, diets of all species vary across sites. Shaded bars in the left column of Figure 1 show diets from the three study sites. For *C. calurus* and *C. piankai*, diet is relatively consistent across sites compared to diets of the other two species. Third, diets vary through time. Figures in the right column show diets for lizards captured on the B-area during each of the five censuses. Diet in every species varies between sampling intervals.

Relative contributions to diet variation by space and time dimensions are depicted in Figure 2. Results from a PCA and a cluster dendrogram based on Euclidean distances are shown for each species. Cluster analyses include data from all 23 diet categories. In only one case, *C. piankai*, data from across sites from the same year cluster together entirely (inside solid square on dendrogram). A cluster of all 1992 samples is nearly met for *C. calurus* and *C. quattuordecimlineatus*, but samples from the other times break up the 1992 across sites cluster (squares with dashed lines).

Another way of depicting diets is shown in Figure 3, where samples of all species were combined in a single PCA to show positions of species in dietary niche space through both time and space. The first two components reduce variation by 60% (PC3 contributes a further 13%, not shown). Positions of each of the five prey categories that most reduce variation in diet are shown in bold type. PC1 loads primarily on a Hemiptera-Isoptera axis, whereas PC2 loads on a Hemiptera-Orthoptera-Araneae axis. Ctenotus piankai and C. quattuordecimlineatus cluster on the left and C. calurus on the right. Ctenotus pantherinus is intermediate. Samples for each species cluster together within relatively small areas of total niche space, demonstrating dietary consistency. Two pairs of species exhibit some overlap: C. piankai and C. quattuordecimlineatus overlap more with each other than they overlap with the other two species, as do *C. calurus* and *C. pantherinus*.

# DISCUSSION

Analysis of food web structure and species connectivity within a community is incomplete without considering variation in species interactions. Estimated realized dietary niche of each of these lizard species varies over space and time. Variation in how species interact may be important in determining how food webs bend and flex without breaking down completely and how communities show resiliency in the face of major environmental changes. Realized dietary niche may change at any particular site or year, as represented by individual points in Figure 3, but each species consumes prey resources within the bounds of its own fundamental niche space. Ctenotus calurus and C. pantherinus subsist mainly on termites and larvae; C. pianka eats mostly true bugs; and C. quattuordecimlineatus consumes more conspicuous items such as spiders and grasshoppers. The limited amount of overlap between species in dietary niche space implies fundamental ecological differences between species that may not be overturned by short-term environmental variation. Each species appears to be tied to one or two food types that comprise the bulk of their diets.

Wildfires in the arid Australian interior are large and cause major changes in vegetation composition (Haydon et al., 2000; Whelan, 1995). Several authors have recorded subsequent changes in lizard species compositions following fires in arid (Fyfe, 1980; Masters, 1996) and tropical (Braithwaite, 1987) regions of Australia. The relative importance of diet and prey resource availability compared to other factors such as vegetation cover in determining recovery of vertebrate abundances is yet to be determined. Difficulties involved in simulating natural fires limit replication, and hence, data

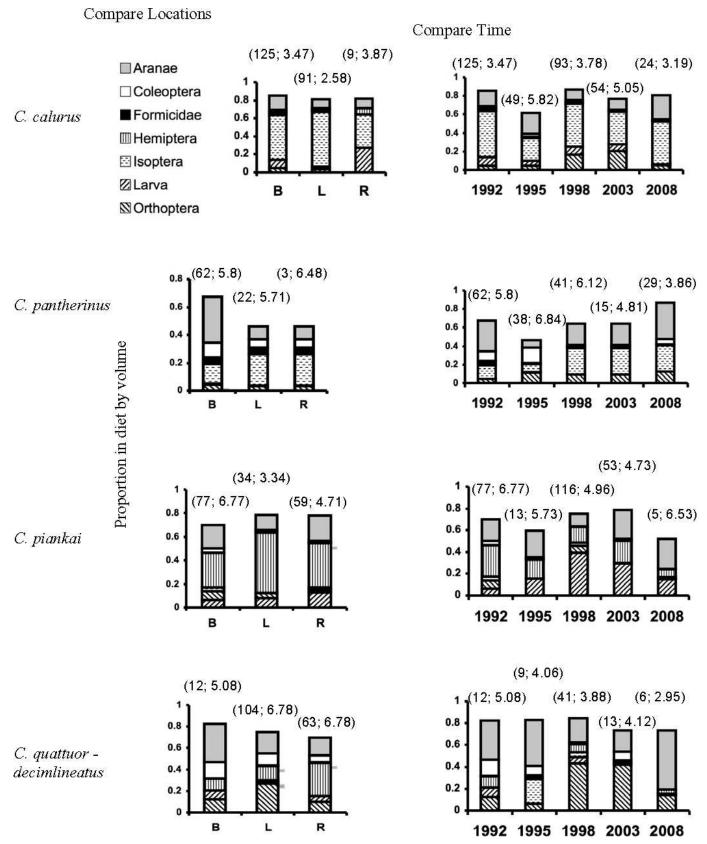


Fig. 1. Dietary composition of the seven most commonly eaten insect types by four species of *Ctenotus* skinks comparing diet at three study sites in 1992 and at the B-area study site during five censuses over a 16-year span. Sample sizes and dietary niche breadths based on Simpson's diversity index (*D*) are given above each bar.

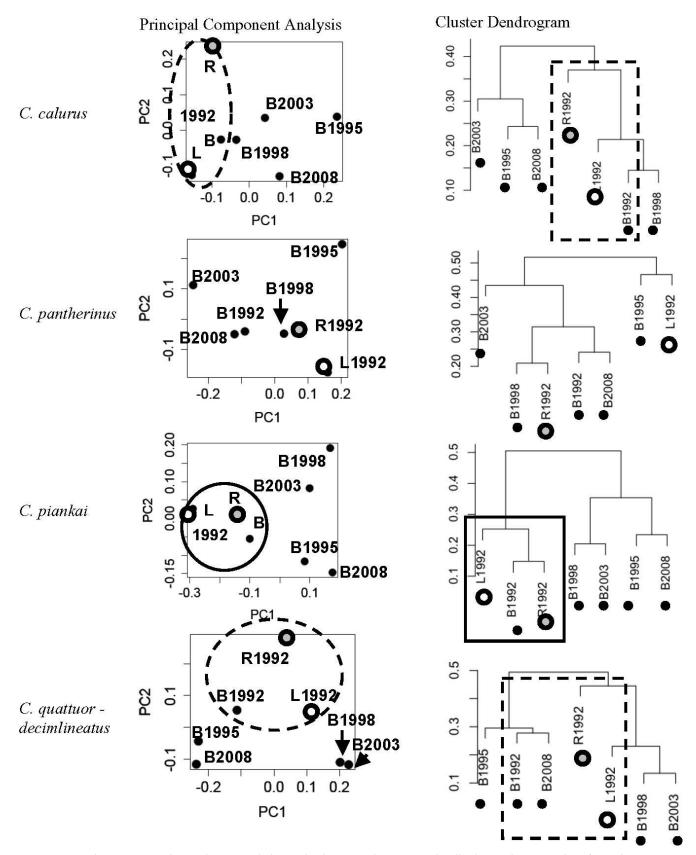


Fig. 2. Principal components plots and associated cluster dendrograms showing graphically the similarities in diets for each species across spatial and temporal dimensions. Solid circles or squares indicate where samples from the same time (1992) cluster together. B-area samples shown with small solid circles, those for the L and R sites with larger open circles. All 23 diet categories were used to make these plots.

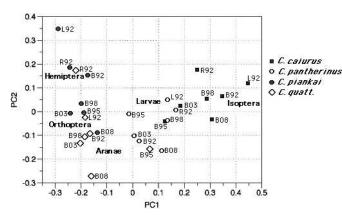


FIG. 3. Principal components plot showing dietary niche space with all samples of four species combined. All 23 diet categories were used to make this plot. The first two components reduce variation by 60%. PC1 loads primarily on a Hemiptera-Isoptera axis, and PC2 loads on Hemiptera-Orthoptera-Araneae axis. Because they eat Hemiptera, Ctenotus piankai are primarily in the upper left, whereas termite eating Ctenotus calurus are on the right. Ctenotus pantherinus is intermediate. Samples for each species cluster together within relatively small areas of total niche space, an indication of dietary consistency and niche conservatism. Note some overlap between two pairs of species: C. piankai with Ctenotus quattuordecimlineatus and C. calurus with C. pantherinus.

required for robust statistical analyses are lacking. Data presented here provide an indication of the amount of variation observed in diets of lizards that occur in habitats that vary in vegetation recovery stages. In three of these four species, diet appears to be more conserved over the spatial scale of this study than it is over time.

Variation is the rule at all scales in the biological hierarchy. One must pick away at many potentially contingent factors to unmask the main structural components that drive ecosystem processes. We encourage more studies involving inter-specific ecological comparisons to consider variation in multiple dimensions by pulling apart diverse samples rather than lumping together all samples for a particular species. Here, basic natural history observations revealed a broad ecological concept of a dynamic realized niche meandering within the bounds of a more rigid fundamental niche space.

Acknowledgments.—All collecting was done with the approval of appropriate animal welfare authorities under permits issued by the Department of Conservation and Land Management (CALM). ERP's research was supported by grants from the National Geographic Society, the John Simon Guggenheim Memorial Foundation, a senior Fulbright Research Scholarship, the Australian-American Educational Foundation, the University Research Institute of the Graduate School at the University of Texas at Austin, the Denton A. Cooley Centennial Professorship in Zoology at the University of Texas at Austin, the U.S. National Science Foundation, and the U.S. National Aeronautics and Space Administration. Also we thank staffs of the Department of Zoology at the University of Western Australia, Western Australian Museum, Conservation and Land Management, and the Western Australia Department of Environment and Conservation. Finally, we thank C. Harp and N. Goyal for helping with laboratory analysis of stomach contents.

### LITERATURE CITED

Beaupre, S. J. 1995. Comparative ecology of the Mottled Rock Rattlesnake, *Crotalus lepidus*, in Big Bend National Park. Herpetologica 51:45–56. Bonansea, M. I., and M. Vaira. 2007. Geographic variation of the diet of *Melanophryniscus rubriventris* (Anura: Bufonidae) in noerthwestern Argentina. Journal of Herpetology 41:231–236.

Bowen, K. D. 2004. Geographic and size-related variation in the diet of insular populations of the Northern Watersnake. American Midland Naturalist 152:418–424.

Braithwaite, R. W. 1987. Effects of fire regimes on lizards in the wet-dry tropics of Australia. Journal Tropical Ecology 3:265–275.

Christian, K. A., C. R. Tracy, and W. P. Porter. 1984. Diet, digestion, and food preference of Galapagos Land Iguanas. Herpetologica 40:205–212.

DE QUEIROZ, A., A. HENKE, AND H. M. SMITH. 2001. Geographic variation and ontogenetic change in the diet of the Mexican Pacific Lowlands Garter Snake, *Thamnophis validus*. Copeia 2001:1034–1042.

Ferraton, F., M. Harmelin-Vivien, C. Mellon-Duval, and A. Souplet. 2007. Spatio-temporal variation in diet may affect condition and abundance of juvenile European Hake in the Gulf of Lions (NW Mediterranean). Marine Ecology Progress Series 337:197–208.

FILLIPI, E., L. RUGIERO, M. CAPULA, D. CAPIZZI, AND L. LUISELLI. 2005. Comparative food habits and body size of five populations of *Elaphe quatuorlineata*: the effects of habitat variation, and the consequences of intersexual body size dimorphism on diet divergence. Copeia 2005:517–525.

Fyfe, G. 1980. The effects of fire on lizard communities in central Australia. Herpetofauna 12:1–9.

GARCIA, C. M., AND H. DRUMMOND. 1988. Seasonal and ontogenetic variation in the diet of the Mexican Garter Snake, *Thamnophis* eques, in Lake Tecocomulco, Hidalgo. Journal of Herpetology 22:129–134.

HAYDON, D. T., J. K. FRIAR, AND E. R. PIANKA. 2000. Fire driven dynamic mosaics in the Great Victoria Desert I: fire geometry. Landscape Ecology 15:373–381.

HIBBITTS, T. J., E. R. PIANKA, R. B. HUEY, AND M. J. WHITING. 2005. Ecology of the Common Barking Gecko (*Ptenopus garrulus*) in southern Africa. Journal of Herpetology 39:509–515.

How, R. A., J. Dell, and B. D. Wellingtion. 1986. Comparative biology of eight species of *Diplodactylus* gecko in Western Australia. Herpetologica 42:471–482.

JAMES, C. D. 1991. Temporal variation in diets and trophic partitioning by coexisting lizards (*Ctenotus*: Scincidae) in central Australia. Oecologia 85:553–561.

JOSHUA, Q. I., M. D. HOFMEYR, AND B. T. HENEN. 2010. Seasonal and site variation in angulate tortoise diet and activity. Journal of Herpetology 44:124–134.

KEPHART, D. G., AND S. J. ARNOLD. 1982. Garter snake diets in a fluctuating environment: a seven-year study. Ecology 63:1232–1236.

KLAWINSKI, P. D., R. K. VAUGHAN, D. SAENZ, AND W. GODWIN. 1994. Comparison of dietary overlap between allopatric and sympatric geckos. Journal of Herpetology 28:225–230.

Leavitt, D. J., and L. A. Fitzgerald. 2009. Diet of nonnative *Hyla cinerea* in a Chihuahuan desert wetland. Journal of Herpetology 43:541–545.

Luiselli, L., D. Capizzi, E. Fillipi, C. Anibaldi, L. Rugiero, and M. Capula. 2007. Comparative diets of three populations of an aquatic snake (*Natrix tessellata*, Colubridae) from Mediterranean steams with different hydric regimes. Copeia 2007:426–435.

Mahan, R. D., and J. R. Johnson. 2007. Diet of the Grey Treefrog (*Hyla versicolor*) in relation to foraging site location. Journal of Herpetology 41:16–23.

Masters, P. 1996. The effects of fires-driven succession on reptiles in spinifex grasslands at Uluru National Park., Northern Territory. Wildlife Research 23:39–48.

Mesquita, D. O., and G. R. Colli. 2003. Geographical variation in the ecology of populations of some Brazilian species of *Cnemidophorus* (Squamata, Teeidae). Copeia 2003:285–298.

Parker, W. S., and E. R. Pianka. 1975. Comparative ecology of populations of the lizard *Uta stansburiana*. Copeia 1975:615–632.

PIANKA, E. R. 1970. Comparative autecology of the lizard *Cnemidophorus tigris* in different parts of its geographic range. Ecology 51:703–720.

——. 1986. Ecology and Natural History of Desert Lizards. Analyses of the Ecological Niche and Community Structure. Princeton University Press, Princeton, NJ.

Pianka, E. R., and S. E. Goodyear. In press. Lizard responses to wildfire in arid interior Australia: long-term experimental data and commonalities with other studies. Austral Ecology.

- Rodríguez, A., M. Nogales, B. Rumeu, and B. Rodríguez. 2008. Temporal and spatial variation in the diet of the endemic lizard *Gallotia galloti* in an insular Mediterranean scrubland. Journal of Herpetology 42:213–222.
- SENEY, E. E., AND J. A. MUSICK. 2007. Historical diet analysis of Loggerhead Sea Turtles (*Caretta caretta*) in Virginia. Copeia 2007:478–489.
- Siqueira, C. C., M. Van Sluys, C. V. Ariani, and C. F. D. Rocha. 2006. Feeding ecology of *Thoropa miliaris* (Anura, Cycloramphidae) in four areas of Atlantic rain forest, southeastern Brazil. Journal of Herpetology 40:520–525.
- Toft, C. A. 1985. Resource partitioning in amphibians and reptiles. Copeia 1985:1–21.
- Tuttle, K. N., and P. T. Gregory. 2009. Food habits of the Plains Garter Snake (*Thamnophis radix*) at the northern limits of its range. Journal of Herpetology 43:65–73.
- VALDERRAMA-VERNAZA, M., M. P. RAMÍREZ-PINILLA, AND V. H. SERRANO-CARDOZO. 2009. Diet of the Andean frog *Ranitomeya virolinensis* (Athesphatanura: Dendrobatidae). Journal of Herpetology 43:114–123.
- VITT, L. J., AND G. R. COLLI. 1994. Geographical ecology of a Neotropical lizard: Ameiva ameiva (Teeidae) in Brazil. Canadian Journal of Zoology 72:1986–2008.
- VITT, L. J., R. C. VAN LOBEN SELS, AND R. D. OHMART. 1981. Ecological relationships among arboreal desert lizards. Ecology 62:398–410.
- VITT, L. J., P. A. ZANI, T. C. S. AVILA-PIRES, AND M. C. ESPÓSITO. 1998. Geographical ecology of the gymnophthalmid lizard *Neusticurus ecpleopus* in the Amazon rain forest. Canadian Journal of Zoology 76:1671–1680.
- Weatherhead, P. J., J. M. Knox, D. S. Harvey, D. Wynn, J. Chiucchi, and H. L. Gibbs. 2009. Diet of *Sistrurus catenatus* in Ontario and Ohio: effects of body size and habitat. Journal of Herpetology 43:693–697.
- Whelan, R. J. 1995. The Ecology of Fire. Cambridge University Press, Cambridge.
- Winemiller, K. O. 1990. Spatial and temporal variation in tropical fish trophic networks. Ecological Monographs 60:331–367.
- Zerba, K. E., and Collins, J. P.. 1992. Spatial heterogeneity and individual variation in diet of an aquatic top predator. Ecology 73:268–279.

Accepted: 18 February 2011.

#### APPENDIX 1

All lizards were collected by ERP. All specimens collected in 2003 and 2008 are deposited in the Western Australian Museum (WAM). Specimens with only ERP catalog numbers have not been cataloged by WAM but are currently in ERP's possession—negotiations are proceeding to arrange to deposit these in the Texas Natural History Museum in Austin, Texas. The following catalog numbers are given separately for each species.

Ctenotus calurus: (WAM: R155991-R155999, R156001-R156016,  $R156017 - R156042, \quad R156044 - R156047, \quad R169447 - R169458, \quad R169460 - R16940 - R169460 - R169460 - R169460 - R169460 - R169460 - R16940 - R169460 - R16940 - R169400 - R16940 - R169400 - R169400 - R169400 - R169400 - R169400 - R1694$ R169471); (ERP: B2041, B2088, B2119, B2197, B2201, B2211-B2212, B2245, B2250, B2284, B2306, B2313, B2314, B2371, B2376, B26521-B26523, B26525, B26528-B26529, B26531, B26534-B26535, B26538-B26562-B26564, B26568, B26570-B26572, B26557-B26559. B26539. B26575, B26586, B26596, B26601, B26621-B26622, B26626, B26633, B26663-B26664, B26667-B26674, B26645, B26658-B26659, B26696. B26698, B26708, B26717, B26739, B26743, B26780-B26787, B26794. B26804, B26808-B26809, B26816, B26820, B26833, B26845, B26847 B26850, B26855, B26899, B26901, B26903, B26922, B26924, B26928, B26979, B26981, B26989, B27020, B27022, B27026, B27215, B27221-B27222, B27276, B27279, B27283, B27286, B27312, B27316, B27349, B27353, B27354, B27451, B27452, B27499, B27502, B27505, B27507-B27508, B27560, B27602, B27604, B27624, B27628, B27633-B27634, B27894, B27903, B27905, B27917, B27926, B27930, B27959, B27960, B28021, B28059, B28101, B28194, B28220, B28222, B28225, B28270, B28298, B28323-B28325, B28502-B28503, B28516, B28518, B28731, B28750-B28751, B28755, B28758-B28760, B28764, B28773, B28774 B28779, B28781, B28788-B28790, B28799, B28803, B28824-B28825, B28828, B28836-B28837, B28843, B28845, B28848, B28903, B28908, B28951, B28957-B29158, B29227, B29270, B29283, B30286, B30289, B30337-B30338, B30340-B30341, B30358, B30396, B30478, B30718, B30752, B30797, B30844, B30853, B30866, B31391, B31395, B31397, B31400, B31429, B31448, B31454, B31456, B31472-B31473, B31500, B31503, B31522-B31523, B31525, B31545, B31562, B31571-B31573, B31602-B31604, B31630, B31664-B31667, B31753, B31792, B31805, B31812, B31852, B31854, B31882, B31886, B31899, B31916, B31918, B31921-B31922, B31924-B31925, B31927, B31981, B32002 B32005, B32012, B32055, B32057, B32100, B32151, B32155, B32212, B32228, B32231, B32244, B32252, B32306, B32424, B32468, B32497, B32501, B32521, B32550, B32553, B32585, B32596-B32597, B32608, B32628, B32686, B32752, B32754, B32832, B32836, B32837, B32860, L26407, L26421, L26432-L26433, L26439, L26455, L26477, L26480, L26482, L27040, L27050-L27051, L27055-L27057, L27060, L27062 L27064, L27069, L27072, L27076, L27078, L27083, L27093, L27096-L27098, L27100, L27103-L27104, L27126, L27130, L27132, L27135, L27167, L27174, L27177, L27695-L27696, L27701, L27718, L27725, L27731, L27733, L27738-L27741, L27744-L27745, L27748-L27749, L27751, L27754-L27755, L27764, L27769, L27773, L27775, L27776, L27778, L27800, L27802, L27803, L27805, L27809, L27812, L27816, L27826, L27829, L27831, L27851, L27857, L27868, L27870, L27872-L27874, L27891, L28378-L28379, L28388, L28390-L28391, L28393, L28405, L28411-L28414, L28435, R26549, R26685, R26812, R26913, R27230, R27295, R27326, R27444, R28131).

Ctenotus pantherinus: (WAM: R155733-R155747, R169681-R169689, R169691-R169169694, R169696-R169699, R169701-169702, R169704-R169707, R169710-R159712, R169714-R169716); (ERP: B2079, B2167, B2375, B2383, B2385, B2401, B2404, B2407, B2429, B2487, B2491, B2495, B26530, B26536, B26540-B26541, B26543, B26545, B26561, B26565, B26569, B26573, B26582, B26589, B26599, B26617, B26624, B26629, B26632, B26648, B26656, B26660, B26715, B26771, B26772, B26774, B26796, B26803, B26830, B26856, B26906, B26918, B26930, B26974, B27014, B27016, B27218, B27308, B27310, B27453, B27494, B27500, B27509, B27582-B27583, B27625, B27679, B27902, B27914, B27928, B27962, B27963, B28016, B28102, B28104, B28172, B28191, B28193, B28200, B28224, B28294, B28327, B28373-B28374, B28479, B28489 B28497, B28501, B28505, B28515, B28529, B28532, B28554, B28567, B28570, B28730, B28747, B28754, B28765, B28771, B28780, B28793, B28801-B28802, B28805-B28806, B28809, B28820, B28822, B28827, B28831-B28832, B28844, B28846, B28854, B28904-B28906, B28910-B28912, B28915, B28918-B28919, B28950, B28953-B28954, B28956, B29023, B29038, B29130, B29264, B30872, B31402, B31420, B31478, B31482, B31506, B31524, B31673, B31686, B31700-B31701, B31735, B31810, B31897, B31929, B31963, B32128, B32166, B32172, B32276, B32299, B32305, B32744, B32814, B32838, B32844, B32862, B32900, B32997-B32998, L26409, L26427, L26435, L26445, L26448, L26461-L26463, L26479, L27042, L27049, L27122, L27181, L27699, L27790, L27825, L27827, L27846, L27876, L28440, L28447, L28466, R26703, R26800, R27400)

Ctenotus piankai: (WAM: R155769, R155771-R155786, R155788-R155802, R155805, R155807-R155821, R156078, R169425, R169427-R169430); (ERP: B2035-B2037, B2040, B2083, B2106, B2113, B2166, B2171, B2194, B2203, B2258, B2260, B2285, B2303, B2309, B2315-B2317, B2332, B2333, B2374, B2405, B2424, B2449, B2478, B2488, B2490, B2493, B26566, B26607, B26699, B26701, B26795, B26814-B26815, B26819, B26844, B26849, B26854, B27015, B27017, B27025, B27029, B27199, B27202, B27206, B27300, B27302, B27304, B27336, B27337-B27339, B27432, B27434-B27435, B27464, B27523-B27525, B27559, B27372. B27561, B27575, B27592, B27611, B27652, B27656, B27892-B27893, B27895, B27897, B27906, B27908, B27921, B27923, B27937, B27964, B27970, B28019, B28022, B28053, B28064, B28065, B28066, B28106, B28156-B28157, B28159-B28160, B28162, B28192, B28201, B28241, B28242, B28257, B28269, B28271, B28279, B28283, B28307-B28308, B28326, B28358-B28359, B28362, B28742, B28744, B28777, B28804, B28817, B28857, B28914, B28952, B29184, B29265, B29311, B30292, B30750, B30757, B31407, B31425, B31427, B31455, B31479, B31496-B31497, B31561, B31661, B31668, B31692, B31738, B31754, B31790, B31811, B31813, B31855, B31858, B31982-B31983, B32007-B32008, B32048, B32050, B32061, B32091, B32092, B32095, B32149, B32153-B32154, B32157, B32159, B32162, B32209-B32211, B32230, B32232-B32233, B32268, B32290, B32292, B32304, B32323, B32326, B32330, B32337-B32341, B32381-B32383, B32428, B32498-B32499, B32520, B32527, B32570, B32572, B32576, B32617, B32620, B32624, B32682, B32685, B32723, B32725, B32749, B32781, B32791, B32810, B32816, B32830, B32833, B32834, B32835, B32858-B32859, B32866, B32906, B32920, B32947, B32979, B32986, L26406, L27079, L27081, L27084, L27088, L27117, L27123, L27150-L27151, L27192, L27700, L27713, L27717, L27767, L27768, L27782-L27783, L27813, L27836, L27838-L27839, L27842-L27843, L27863, L28380, L28382, L28400, L28403, L28406. L28421-L28423. L28439. L28465. R26678. R26693. R27007. R27257, R27288, R27294, R27373, R27378, R27423, R27457, R27510,

R27512, R27514, R27517, R27568, R27588, R27606, R27608, R27639, R27643, R27644–R27645, R27647, R27976–R27977, R27980, R27998, R28025, R28028, R28060, R28063, R28109, R28113, R28115, R28133–R28134, R28142, R28144, R28151–R28152, R28163, R28165–R28166, R28196–R28198, R28230–R28232, R28235, R28253, R28272, R28274, R28277, R28303, R28332, R28335, R28356).

Ctenotus quattuordecimlineatus: (WAM: R155978–R155990, R169813–R169816, R169861, R169867); (ERP: B2033, B2107, B2111, B2169, B2198, B2208, B2209, B2247, B2252, B2256, B2308, B2452, B26605, B26805, B26949, B27275, B27301, B27340, B27371, B27470, B27520, B27915, B28052, B28321, B28483, B28785, B28842, B29292, B30285, B30322, B30327, B30719, B30763, B30798, B31392, B31474, B31480, B31628, B31737, B31757, B32045–B32046, B32049, B32089–B32090, B32097, B32148, B32165, B32288, B32293, B32430, B32432, B32472, B32524, B32573, B32629, B32839, B32896–B32897, B32940, B32950, B32989, L26396–L26397, L26402, L26405, L26410, L26413–L26414, L26416–L26417, L26419, L26422, L26426, L26436, L26440, L26442–L26444, L26453, L26457, L26464–L26465, L26467, L26471–

L26472, L26481, L26487-L26488, L26490, L26492, L27030-L27031, L27070, L27077, L27108, L27112, L27114, L27118, L27143-L27145, L27149, L27152, L27154, L27158–L27159, L27161, L27183–L27184, L27187, L27189, L27196, L27685, L27687, L27691, L27693, L27707– L27708, L27722-L27723, L27734, L27753, L27760, L27761, L27774, L27777, L27779, L27781, L27784-L27785, L27787, L27810-L27811, L27815, L27817-L27818, L27835, L27844-L27845, L27862, L27864, L27875, L27878-L27881, L27885, L28395-L28397, L28399, L28401-L28402, L28408, L28415-L28419, L28425, L28427, L28430, L28434, L28441, L28467, R26547, R26614, R26640-R26641, R26723, R26750, R26754-R26756, R26788-R26789, R26798, R26875-R26876, R26911, R26914-R26915, R26942, R26945, R26954, R26956-R26958, R26992, R27246, R27250, R27293, R27296, R27343, R27345, R27374, R27420, R27428, R27436, R27456, R27458, R27461, R27511, R27515-R27516, R27566, R27649, R27670, R27978, R27988, R27990, R27999, R28037, R28094, R28110, R28114, R28116, R28184, R28229, R28254, R28256, R28263, R28273, R28275, R28305, R28306, R28315, R28318, R28344).